Microbioreactor System



Next-generation Microbioreactor for Cell Line Development







About the S.NEST

As the biopharmaceutical industry expands, companies are looking for competitive advantages in cell line development. The S.NEST, a high-throughput microbioreactor with CO₂ incubator functions, shortens the process time for cell upscaling, provides a better microscale environment for cell growth, and brings more efficiency to cell line selection.

A powerful, productive, compact sγstem



Culture

High-throughput cultivation that enables the incubation of four 24well plates at once.



Optimize

Customizable mixing levels thanks to a unique fluid control system that increases cell growth.



Analyze

Intuitive software analytics transform data into insights.



Monitor

Real-time monitoring of pH and dissolved oxygen (DO) values during entire cell culturing process.



Sterilize

Independent UV light control ensures the sterility of each chamber



Trust

Reliable results allow you to improve your cell culture workflow.



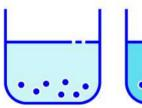
The S.NEST increases efficiency and productivity for biologics production, drug screening and functional genomics.



Maximum productivity with minimum effort

The S.NEST introduces suspension culture and late-stage bioreactor conditions to the early-stage cell line development pipeline, providing more growing space and oxygen than static cultures. When using the S.NEST, cells show higher density and viability compared to normal incubation, and weeks of cell expansion are no longer necessary.

Static culture

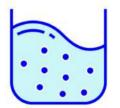


Limited 2D Growing Space



Inhomogeneous Medium

Mixing culture







3D Growing Space

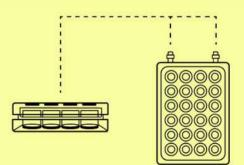
Equal Distribution Suspension cell lines

Medium Refresh Adherent cell lines

Increased oxγgen transfer

The S.NEST exerts suction or expulsion pressure through the fluidic channels to enable homogenous reciprocating mixing.

Adjustable mixing control minimizes shear rate for different cell lines. The oxygen transfer tubes connecting to the lid offer the cells a continuous oxygen supply to maintain a healthy environment.



* 24-well lid is available for implementing mixing culture

Designed for your needs

The upper section has four incubation chambers, and each includes a thermal module, water tray and air/CO₂ inlet port and sensor. Each chamber also has individual environmental controls and can fit one 24-well culture plate, enabling the cell culturing of as many as 96 wells at once.




The lower section is a motion camera module that detects the optical signals from the sensors of each plate within 10 minutes and displays real-time monitoring data on the S.NEST software.

Real-time monitoring


The S.NEST software displays the sensor results and allows users to adjust environmental controls.

S.NEST 24-Well Plate





Optical sensors are attached to the bottom of each well to monitor the pH and DO value of all wells simultaneously.



Dissolved oxygen pH levels

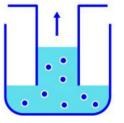


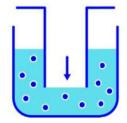


reddot winner 2022 best of the best We believe by bringing bioreactor conditions into early stages, our pharma customers can launch lifesaving drugs faster and better.

Consumables for optimal cell culture







Suction pressure

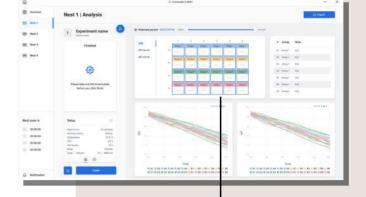
Expulsion pressure

The S.NEST lid comes in 24-luidicchannel format for respective well plates.

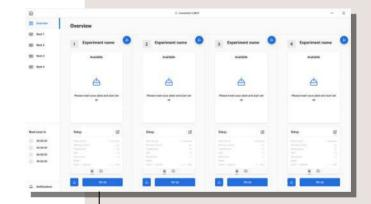
Intuitive software interface

The S.NEST software provides insightful graphs from the pH and DO sensor data:

- Measurements for each well at each time interval
- Time curve table of data from selected wells







The S.NEST software provides intuitive settings for:

- Incubation chamber environment (temperature and CO₂ levels)
- Mixing system (mixing level and mixing mode)
- Motion camera (time interval)

| Making function | • | | Ships further | | Para Information 1 | 2 0 |
|--|-----------------|--|---------------|---------|--------------------|----------|
| and the second sec | 10000 | | 100000 | 10.000 | 844 | |
| | 04-2 | | | 18 an 🔅 | and fait softer | |
| - | | | and provide | | .)ee. ' | |
| - | - | | | | | - |
| tain . | | | | 14 | winama. | |
| | 0.0 | | | | POAPE | Massa' |
| 1000 | (4.100 (1.100)) | | | | 1.1179 | N.S.A.P. |
| | 100 | | | | | |

Specifications

| General characteristics | | |
|--|-----------------------|-------|
| Dimensions | | 1 |
| Width | 785 | [mm] |
| Depth | 434 | [mm] |
| Height | 288 | [mm] |
| Weight | 43 | [kg] |
| Electrical characteristics | | |
| Input voltage | 100-240 | [Vac] |
| Input voltage net tolerance | ±10 | [%] |
| Input voltage frequency | 50/60 | [Hz] |
| Max. input current | 3.53 - 1.45 | [A] |
| Power mains supply voltage fluctuations | ±10 | [%] |
| Installation category | CAT II | - |
| Input fuse type | 250VAC, 16A, time-lag | - |
| Ambient conditions | | |
| Min. temperature | 20 | [°C] |
| Max. temperature | 30 | [°C] |
| Min. rel. humidity (non-condensing) | 20 | [%] |
| Max. rel. humidity (non-condensing) | 60 | [%] |
| Max. altitude above normally zero for operation | 2,000 | [m] |
| Indoor use | Yes | - |
| Outdoor use | No | - |
| Pollution degree | 2 | - |
| Minimum space between the surrounding walls and instrument | 100 | [mm] |
| Transportation/storage conditions | | 1 |
| Min. temperature | 20 | [°C] |
| Max. temperature | 30 | [°C] |
| Min. rel. humidity (non-condensing) | 20 | [%] |
| Max. rel. humidity (non-condensing) | 60 | [%] |
| Max. altitude above normally zero for operation | 2,000 | [m] |

| Basic configuration | | | | |
|---------------------------------|-----------------------|-------|--|--|
| Incubation conditions | | | | |
| Temperature control | RT+5 – 45 ± 0.2 | [°C] | | |
| CO2 level control | 1 – 20 ± 0.3 | [%] | | |
| Humidity monitoring | 0 – 100 ± 5 (at 37°C) | [%] | | |
| Culture conditions | | | | |
| Mixing rate (24-well format) | 10 – 50 s ± 5 | [%] | | |
| Working volume (24-well format) | 1,000 – 1,600 | [µ]] | | |
| Sensing conditions | | | | |
| DO measurement | 0 – 100 ± 5** | [%] | | |
| pH measurement | 6 - 8 ± 0.2 | - | | |
| Sampling rate | ≥ 10 | [min] | | |

 * Each value above is specified with one standard deviation from its mean (M±1SD)

** The variation of DO at 100% could be +/- 10% if considering the fluctuation of oxygen level in ambient air

Ordering Information

| Product No. | Product Name | Information |
|-------------------------|--|---|
| S.NEST Microbior | eactor System | |
| D16110024202 | S.NEST (24-well format) | 4 S.NEST 24-well culture chambers DO/pH real-time sensing module S.NEST Software Standard warranty (12 months from date of installation) Installation & training included Origin: Taiwan |
| Recommended Consumables | | |
| D16110024309 | S.NEST Cell Culture Kit- 24-well (10 sets / 1 box) | 10 single-packed Greiner CELLSTAR 24- well culture multiwell plates (No. 662102) with DO/pH sensor 10 single-packed S.NEST 24-well lids |
| D16110025167 | C.NEST Cell culture Kit - 24-well (20 sets/box) | 20 Single Packed C.NEST 24-well Lid 20 Single Packed Greiner CELLSTAR 24 Well Cell Culture Multiwell Plates (No.662102/662160) Applicable for D16110024202 S.NEST module when the pH/DO sensing function is deactivated |

| Service and Warranty | | | | |
|----------------------|---|---|--|--|
| CBS10303 | X.NEST System Qualification Protocol (Offsite) | Document material and certificate included Included X.NEST Installation and Operating Qualification | | |
| CBS10304 | X.NEST System Qualification Protocol (EU onsite) | Document material and certificate included Included X.NEST Installation and Operating Qualification On-site assistance (1 person) for qualification protocol (EU) | | |
| CBS10305 | X.NEST System Qualification Protocol (Outside EU) | Document material and certificate included Included X.NEST Installation and Operating Qualification On-site assistance (1 person) for qualification protocol (Outside EU) | | |
| CBS161101004 | Premium Customer Care Package S.NEST – 1 year | Repair and spare parts Control software upgrade Travel to site Preventive maintenance Application support Priority support | | |



CYTENA BPS, A BICO COMPANY

©2023 BICO AB. All rights reserved. Duplication and/or reproduction of all or any portion of this document without the express written consent of BICO is strictly forbidden. Nothing contained herein shall constitute any warranty, express or implied, as to the performance of any products described herein. Any and all warranties applicable to any products are set forth in the applicable terms and conditions of sale accompanying the purchase of such product. BICO provides no warranty and hereby disclaims any and all warranties as to the use of any third-party products or protocols described herein. The use of products described herein is subject to certain restrictions as set forth in the applicable terms and conditions of sale accompanying the purchase of such product. BICO may refer to the products or services offered by other companies by their brand name or company name solely for clarity and does not claim any rights to those third-party marks or names. BICO products may be covered by one or more patents. The use of products described herein is subject to BICO's terms and conditions of sale and such other terms that have been agreed to in writing between BICO and user. All products and services described herein are intended FOR RESEARCH USE ONLY and NOT FOR USE IN DIAGNOSTIC PROCEDURES.

Edited version: August 2023 | CBS_PUB_SNEST_Brochure_Digital